


No.:

Møbelindustrien MD-20002-EN 22-04-2020 22-04-2025

3<sup>rd</sup> PARTY **VERIFIED** 



VERIFIED ENVIRONMENTAL PRODUCT DECLARATION | ISO 14025 & EN 15804







# **Owner of declaration** Træ.dk c/o Træ- og

Møbelindustrien H.C. Andersens Boulevard 18, 1553 København V VAT no. 13513104



**Programme operator** Danish Technological Institute www.dti.dk



# Programme

EPD Danmark www.epddanmark.dk



### **Declared products**

Sawn and dried construction wood products of pine and spruce.

#### **Production site**

Multiple production sites throughout Sweden, Norway and Finland.

### **Products use**

Products are used as construction wood in many different types of constructions and for a variety of different functions such as for example beams, boards or pillars. The products are used within the constructions and are not exposed to the outdoor environment.

#### **Declared unit**

1 m<sup>3</sup> of average construction wood in various dimensions.

**Issued:** 22-04-2020

**Valid to:** 22-04-2025

#### **Basis of calculation**

This EPD is developed in accordance with the European standards EN 15804 and EN 16485.

#### Comparability

EPDs of construction products may not be comparable if they do not comply with the requirements in EN 15804. EPD data may not be comparable if the datasets used are not developed in accordance with EN 15804 and if the background systems are not based on the same database.

#### Validity

This EPD has been verified in accordance with ISO 14025 and is valid for 5 years from the date of issue.

#### Use

The intended use of an EPD is to communicate scientifically based environmental information for construction products, for the purpose of assessing the environmental performance of buildings.

#### EPD type

□Cradle-to-gate ⊠Cradle-to-gate with options □Cradle-to-grave

CEN standard EN 15804	serves as the core PCR				
Independent verification of the declaration and data, according to EN ISO 14025					
🗆 internal	⊠ external				
Third party verifier:					

David Althoff Palm, Ramboll

Henrik Fred Larsen

EPD Danmark Life cycle stages and modules (MND = module not declared) Beyond the system Construction Product Use End of life process boundary Re-use, recovery and recycling potential Waste processing De-construction Manufacturing Refurbishment Operational energy use Operational water use Raw materia Maintenance Replacement Installation Transport demolition Transport Transport process Disposal supply Repair Use A1 Α3 Α5 Β1 B2 B4 B5 C2 C3 C4 D A2 Α4 В3 B6 B7 C1 Х Х Х Х MND MND MND MND Х Х Х Х MND MND MND MND MND





# **Product information**

Product description	The main product components are shown in the table below.				
	Material   Wood   Moisture   Wood from certified sources is used to p	Weight-% of declared product $84 \pm 2$ $16 \pm 2$ roduce the products.			
Representativity	This declaration, including data coll system including results, repres construction wood products from production sites throughout Swede Denmark. Production data is based of and the data collection is described use and environmental impacts we average taking into account the aver the year 2017. Background data ar	lection and the modeled foreground sents the general production of multiple producers with multiple en, Norway and Finland for sale in on average EPD's for these products in the background EPD's. Resource ere calculated based on a weighted erage import from these countries in re based on published EPD's and on re less than 10 years old. Generally, of high quality, and the majority of			
Dangerous substances	The construction wood does not "Candidate List of Substances of Ver ( <u>http://echa.europa.eu/candidate-l</u>				
Essential characteristics (CE)	The products are covered by EN 140	)81-1+A1:2011.			
Reference Service Life (RSL)	No RSL is declared. This EPD is bas assessment and does not include the	sed on a crade-to-gate with options e use stage.			





# LCA background

#### **Declared unit**

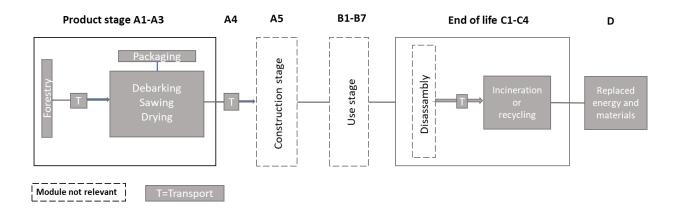
The LCI and LCIA results in this EPD relates to one cubic meter of general dried and sawn construction wood of varying dimensions.

Name	Value	Unit
Declared unit	1	m <sup>3</sup>
Density	456	kg/m <sup>3</sup>

PCR

This EPD is developed according to the core rules for the product category of construction products in EN 15804 and the PCR EN16485.

**Flow diagram** 



System boundaries

This EPD is based on a cradle-to-gate with options LCA, in which 100 weight-% has been accounted for.

The general rules for the exclusion of inputs and outputs follows the requirements in EN 15804, 6.3.5, where the total of neglected input flows per module shall be a maximum of 5 % of energy usage and mass and 1 % of energy usage and mass for unit processes. In practice no components are excluded.

#### Product stage (A1-A3) includes:

- A1 Extraction and processing of raw materials
- A2 Transport to the production site
- A3 Manufacturing processes

The product stage comprises acquisition of nordic wood logs from forestry as well as all other raw materials, products and energy, transport to the production site, packaging and waste processing up to the "end-of-waste"





state or final disposal. The LCA results are declared in aggregated form for the product stage, which means, that the sub-modules A1, A2 and A3 are declared as one module A1-A3.

Production processes include debarking, sawing, drying, sorting and packaging.

#### Construction process stage (A4-A5) includes:

A4 – Transport to the building site:

Construction wood transport to building site								
Type of transport	Capacity	Distance	Diesel					
and payload	utilized incl.	(km)	consumption					
capacity	return (%)		(l/tonkm)					
Truck (25t)	61	600	2.2E-2					
Ferry (1,500t)	65	170	6.8E-3					

#### End of life stage (C1-C4) includes:

C2-C3 – Transportation and waste processing:

End of life includes two different scenarios. One assumes 100% collection with mixed construction waste for incineration of the products with energy recovery. The other scenario assumes 100% separate collection for recycling into particleboards. Neither of these scenarios are likely, but a mix is likely. The exact mix of incineration vs. recycling is unknown. Transport from building site to incineration assumes 100km transport and to recycling assumes a distance of 150km. There is no disposal in C4.


#### Benefits and loads beyond the system boundariies (D) includes:

For the incineration scenario, module D includes net impacts and benefits from avoided Danish average electricity production and thermal energy recovery.

For the recycling scenario, module D includes net impacts and benefits from avoided production of new residual wood shavings for particleboard production.







TRÆ.DK

# LCA results

ENVIRONMENTAL IMPACTS PER M3									
Parameter	Unit	A1-A3	A4	C2 (incineration)	C3 (incineration)	D (incineration)	C2 (recycling)	C3 (recycling)	D (recycling)
GWP-fossil (range)	[kg CO <sub>2</sub> -eq.]	3.54E+01 (32-59)	1.92E+01	3.71E+00	1.27E+01	-3.71E+02	5.56E+00	2.25E+00	-5.31E+01
GWP	[kg CO <sub>2</sub> -eq.]	-6.80E+02	1.92E+01	3.71E+00	7.28E+02	-3.71E+02	5.56E+00	7.17E+02	-7.68E+02
ODP	[kg CFC11-eq.]	9.03E-06	3.14E-15	6.13E-16	1.36E-13	-2.75E-12	9.19E-16	8.19E-14	-3.89E-06
AP	[kg SO <sub>2</sub> -eq.]	2.42E-01	5.09E-02	9.40E-03	1.00E-01	-2.53E-01	1.41E-03	2.88E-03	-2.60E-01
EP	[kg PO4 <sup>3-</sup> -eq.]	5.74E-02	1.24E-02	2.28E-03	1.91E-01	-5.04E-02	3.43E-03	5.38E-04	-1.03E-01
POCP	[kg ethene-eq.]	1.94E-02	-1.25E-2	-3.27E-03	6.52E-03	-2.98E-02	-4.91E-16	2.73E-04	-2.37E-02
ADPE	[kg Sb-eq.]	1.07E-04	1.35E-06	2.64E-07	1.75E-06	-3.99E-05	3.96E-07	1.13E-06	-1.31E-04
ADPF	[MJ]	5.42E+02	2.58E+02	5.03E+01	1.55E+02	-5.73E+03	7.54E+01	2.16E+01	-7.50E+02
Caption	Caption GWP = Global warming potential; ODP = Ozone depletion potential; AP = Acidification potential of soil and water; EP = Eutrophication potential; POCP = Photochemical ozone creation potential; ADPE = Abiotic depletion potential for non fossil resources; ADPF = Abiotic depletion potential for fossil resources								

RESOURCE USE PER M3									
Parameter	Unit	A1-A3	A4	C2 (incineration)	C3 (incineration)	D (incineration)	C2 (recycling)	C3 (recycling)	D (recycling)
PERE	[MJ]	4.10E+03	1.50E+01	2.93E+00	5.83E+01	INA	4.39E+00	5.07E+01	INA
PERM	[MJ]	6.79E+03	0	0	-6.79E+03	6.79E+03	0	-6.79E+03	6.79E+03
PERT	[MJ]	1.09E+04	1.50E+01	2.93E+00	-6.74E+03	INA	4.39E+00	-6.74E+03	INA
PENRE	[MJ]	8.30E+02	2.59E+02	5.05E+01	1.65E+02	INA	7.57E+01	2.75E+01	INA
PENRM	[MJ]	0	0	0	0	INA	0	0	INA
PENRT	[MJ]	8.30E+02	2.59E+02	5.05E+01	1.65E+02	INA	7.57E+01	2.75E+01	INA
SM	[kg]	0	0	0	0	INA	0	0	INA
RSF	[MJ]	0	0	0	0	INA	0	0	INA
NRSF	[MJ]	0	0	0	0	INA	0	0	INA
FW	[m³]	1.45E+01	2.54E-02	4.95E-03	1.91E+00	INA	7.42E-03	2.53E-02	INA
						y resources used a ary energy resource			

energy resources used as raw materials; PERT = Total use of renewable primary energy resources; PENRE = Use of non renewable primary energy excluding non renewable primary energy resources used as raw materials; PENRM = Use of non renewable primary energy resources; SM = Use of non renewable primary energy resources; SM = Use of secondary material; RSF = Use of renewable secondary fuels; NRSF = Use of non renewable secondary fuels; FW = Use of net fresh water Caption

WASTE CATEGORIES AND OUTPUT FLOWS PER M3									
Parameter	Unit	A1-A3	A4	C2 (incineration)	C3 (incineration)	D (incineration)	C2 (recycling)	C3 (recycling)	D (recycling)
HWD	[kg]	7.25E-02	1.44E-05	2.82E-06	3.41E-07	-2.49E-06	4.23E-03	4.78E-08	-2.82E-06
NHWD	[kg]	1.42E+00	2.10E-02	4.10E-03	1.08E+01	-4.21E+00	6.15E-03	1.05E-01	-4.10E-03
RWD	[kg]	8.92E-05	0	0	0	0	0	0	0
CRU	[kg]	INA	INA	0	0	0	0	0	0
MFR	[kg]	INA	INA	0	0	0	0	4.56E+02	-4.56E+02
MER	[kg]	INA	INA	0	4.56E+02	-4.56E+02	0	0	0
EEE	[MJ]	INA	INA	0	0	0	0	0	0
EET	[MJ]	INA	INA	0	0	0	0	0	0
	Caption HWD = Hazardous waste disposed; NHWD = Non hazardous waste disposed; RWD = Radioactive waste disposed; CRU = Components for re-use; MFR = Materials for recycling; MER = Materials for energy recovery; EEE = Exported electrical energy; EET = Exported thermal energy								





# Additional information

Indoor air	The EPD does not give information on release of dangerous substances to indoor air because the horizontal standards on measurement of release of regulated dangerous substances from construction products using harmonised test methods according to the provisions of the respective technical committees for European product standards are not available.
Soil and water	The EPD does not give information on release of dangerous substances to soil and water because the horizontal standards on measurement of release of regulated dangerous substances from construction products using harmonised test methods according to the provisions of the respective technical committees for European product standards are not available.





# References

Publisher	<b>V</b> epddanmark
	http://www.epddanmark.dk
Programme operator	Danish Technological Institute Buildings & Environment Gregersensvej DK-2630 Taastrup http://www.teknologisk.dk
LCA-practitioner	FORCE Technology Applied Environmental Assessment Park Allé 345 DK-2605 Brøndby https://forcetechnology.com/da
LCA software /background data	GaBi ts database version 8.7 incl. databases + Ecoinvent 3
3 <sup>rd</sup> party verifier	David Althoff Palm, Ramboll Sweden AB

#### General programme instructions

Version 1.9 www.epddanmark.dk

#### EN 15804

DS/EN 15804 + A1:2013 - "Sustainability of construction works – Environmental product declarations – Core rules for the product category of construction products"

### EN 15942

DS/EN 15942:2011 – " Sustainability of construction works – Environmental product declarations – Communication format business-to-business"

#### ISO 14025

DS/EN ISO 14025:2010 – " Environmental labels and declarations – Type III environmental declarations – Principles and procedures"

#### ISO 14040

DS/EN ISO 14040:2008 – " Environmental management – Life cycle assessment – Principles and framework"





## ISO 14044

DS/EN ISO 14044:2008 – " Environmental management – Life cycle assessment – Requirements and guidelines"

### EN 16485:2014

DS/EN 16485:2014 – "Round and sawn timber – Environmental Product Declarations – Product category rules for wood and wood-based products for use in construction"

### EN 14081-1+A1:2011

DS/EN 14081-1+A1:2011 – "Timber structures – Strenght graded structural timber with rectangular cross section – Part 1: General requirements"